Method Training: Conducting Interviews (Introduction)



Name: Date:

Discover the world of interviews - This is how we truly get to know people!



Why are interviews so exciting?

Imagine you could look into the thoughts of other people. What would they be thinking? How do they see the world? Interviews are like a window into the lives of others - and you can open that window a little bit!

Social science interviews

Read the following info box to learn more about interviews in the field of social sciences.



What is a social science interview?

Definition

A social science interview is a conversation in which one person (the interviewer) asks another person (the interviewee) questions to learn more about their experiences, opinions, and feelings.

Why are interviews conducted?

Social scientists use interviews to learn more about people and their stories. It helps to gain a better understanding of different perspectives and cultures.

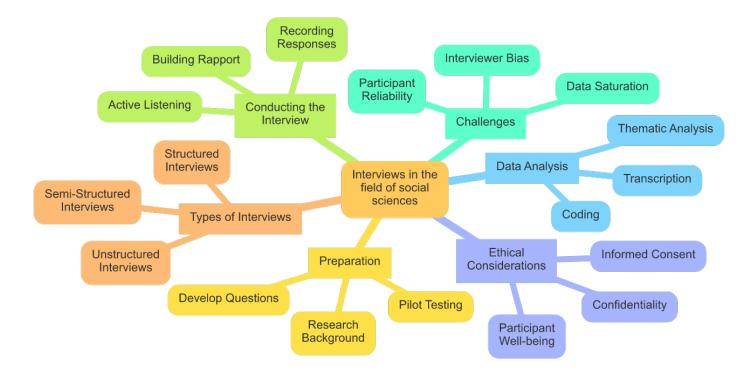
Examples of interviews in practice

- 1. A journalist interviews a politician about current issues.
- 2. A sociologist talks to young people about their visions for the future.
- 3. An anthropologist interviews villagers about their traditional festivals.

Discussion: In small groups, think about why people like to tell their stories and what can be discovered through an interview. Write down three possible reasons.					
Conducting a social science interview					
Conducting a social science interview					
Imagine you want to conduct an interview in civics / social sciences / social studies or similar. What are important terms that come to mind on the topic? What do you need to pay attention to? Make notes, then create a mind map together with the rest of the class.					
Use this space to copy the mind map from the board.					

Additional information for teachers

Sample solution for the mind map



Method Training: Conducting Interviews (Introduction)



Name: Date:

How do I conduct an interview?

Watch the following video, then answer the corresponding questions.



Youtube: How to Conduct an Interview

To watch the youtube video just scan the QR code.


https://www.youtube.com/watch?v=kO9WcdINoRk

Choose the correct answer for each question.

What is the first step in the interview	process according to the video?
---	---------------------------------

·					
O Getting your subject to agree to the interview O Choosing a quiet interview location O Drafting a list of questions O Researching the interview subject					
Why is it important to ask open-ended questions during an interview?					
They make the interview shorterThey are easier to recordThey help maintain eye contactThey prompt more detailed answers					
What should you do if your subject agrees to the interview?					
○ Share your questions in advance ○ Send them a thank-you card ○ Immediately start the interview ○ Set up a time and place that is convenient for them					
How can you make your interviewee feel comfortable and more likely to open up?					
Avoid asking personal questionsStart with the most difficult questionsConduct the interview in a noisy placeEstablish a friendly rapport and make eye contact					
Why is it critical to listen carefully during an interview?					
O So you can write down every word					
O To avoid missing the chance to ask important follow-up questions					
O To ensure the interview does not exceed the time limit					
O To make sure the recording device is working					

What should you do if the subject gives an answer that inspires a new question?
\bigcirc Ignore the new question and move on \bigcirc End the interview immediately
O Stick strictly to your original list of questions
O Ask the new question to get more detailed information
What is an appropriate way to start an interview?
O By complimenting the interviewee and making small talk
\bigcirc By jumping straight into sensitive topics \bigcirc By asking for their resume
O By giving them a list of your questions
What is a good practice to follow after the interview is completed?
O Publish the interview without review O Ask them for more interviews immediately
O Send the interviewee a thank-you card O Never contact the interviewee again



Method Training: Conducting Interviews (Introduction)



Name: Date:

Different types of interviews



Structured interview

The interviewer has a fixed list of questions that are asked in a specific order.

Unstructured interview

The conversation is open, and the interviewer responds flexibly to the interviewee's answers.

Semi-structured interview

A mix of both: There are some prepared questions, but also room for spontaneous questions.

Group task: Match the interview type to the topics


Read through the different types of interviews and then decide for each topic which interview type is most suitable:

- **Topic 1: "The Impact of Social Media on Teenagers"**
- Topic 2: "The Story of a World War II Eyewitness"
- **Topic 3: "Students' Opinions on Healthy Eating in School"**

Now, write down the appropriate interview type and a brief justification for each topic.

Topic 1			
Topic 2			

Topic 3
Conducting an interview
Imagine you are conducting an interview on the topic of 'Harry Potter.' Note down whom you would interview and what questions you would like to ask the person (at least three questions)



Reflection - What makes a good interview?

What does an interviewer need to conduct a good interview? Write down three important skills or qualities. Discuss your results afterwards in class.						

